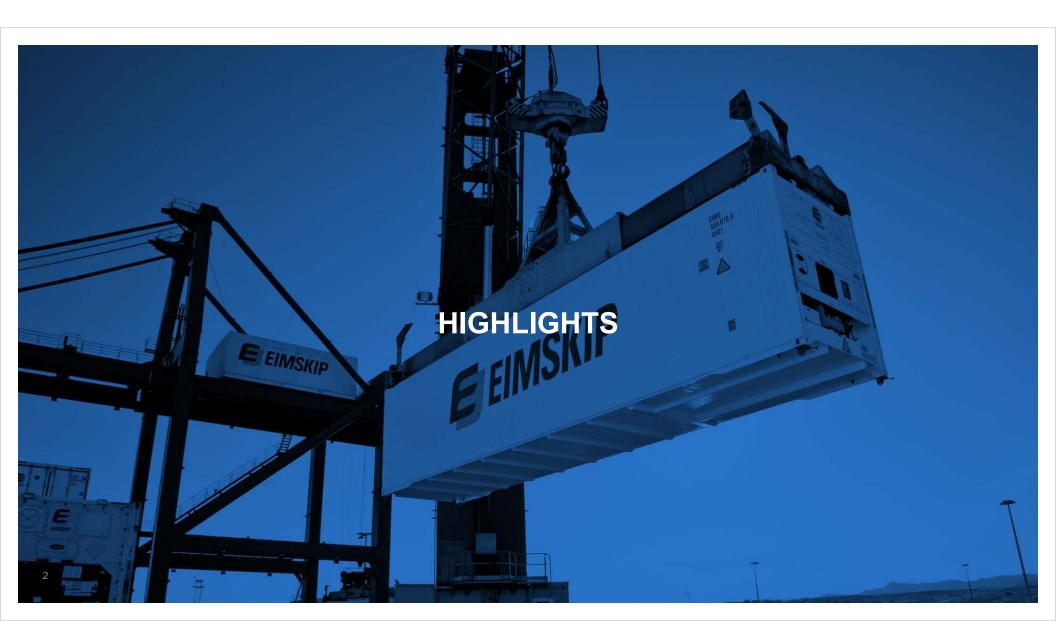


2017 WAS A YEAR OF GROWTH FOR EIMSKIP

2017 and Q4 - 23 February 2018 | EBITDA forecast for 2018 EUR 60 to 65 million





KEY HIGHLIGHTS FOR 2017

2017 compared to 2016

REVENUE EUR 664.0 m up 29.2%

EBITDA

EUR 57.2 m

up 7.0%

Liner services EUR 438.4 m, up 15.3% Forwarding services EUR 225.6 m, up 68.8%

REVENUE

EBITDA Liner services

EUR 39.5 m, down 6.8% Forwarding services EUR 17.7 m, up 60.1%

AFFECTING REVENUE

- + New companies
- + Volume growth
- + International freight rates

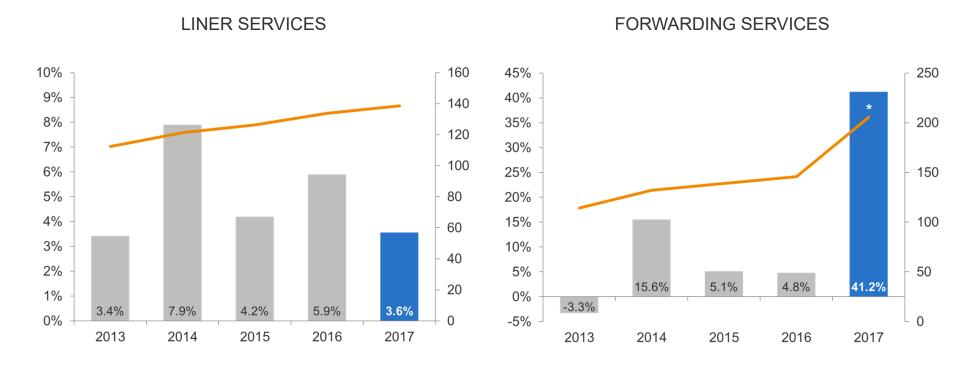
AFFECTING EBITDA

- + New companies
- + Volume growth
- Strike in Iceland
- Volume imbalance
- Two vessels added



TRANSPORTED VOLUME 2013 TO 2017

CAGR 5.4% for liner services and 15.8% for forwarding services



Volume index: 2010 volume at 100

^{*} New acquisitions account for 29.2% and organic growth 12.0%



KEY HIGHLIGHTS FOR Q4 2017

Q4 2017 compared to Q4 2016

REVENUE EUR 175.9 m up 25.2%

EBITDA

EUR 11.9 m

up 20.1%

Liner services
EUR 116.7 m, up 14.7%
Forwarding services
EUR 59.2 m, up 52.7%

REVENUE

EBITDA Liner services

EUR 8.8 m, up 12.6% Forwarding services EUR 3.1 m, up 47.5%

AFFECTING REVENUE

- + New companies
- + Volume growth

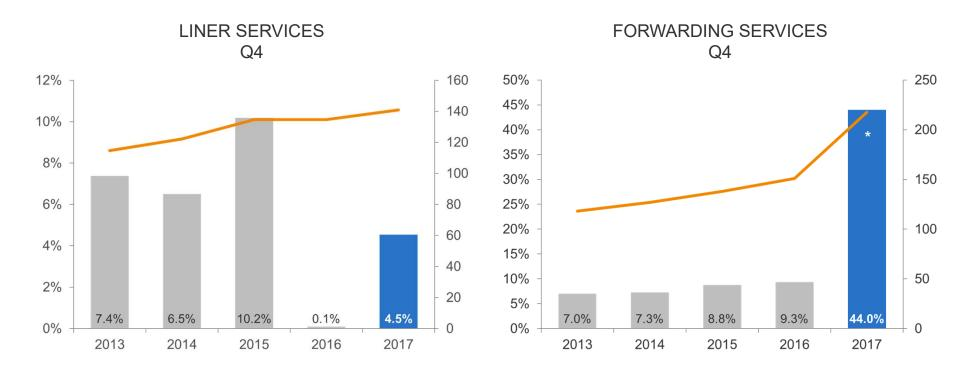
AFFECTING EBITDA

- + Volume growth
- + New companies
- + Non-recurring revenue
- One vessel added
- Export volume down



TRANSPORTED VOLUME IN Q4 2013 TO 2017

CAGR 5.3% for liner services and 16.4% for forwarding services



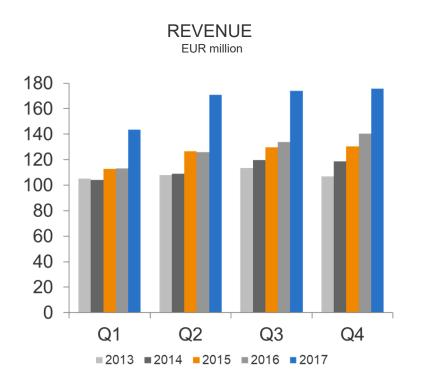
Volume index: 2010 volume at 100

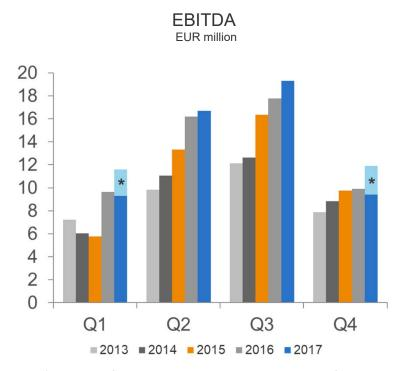
 $^{^{\}star}$ New acquisitions account for 25.2% and organic growth 18.8%



REVENUE AND EBITDA 2013 TO 2017 BY QUARTER

Revenue and EBITDA in 2017 outperform the previous years



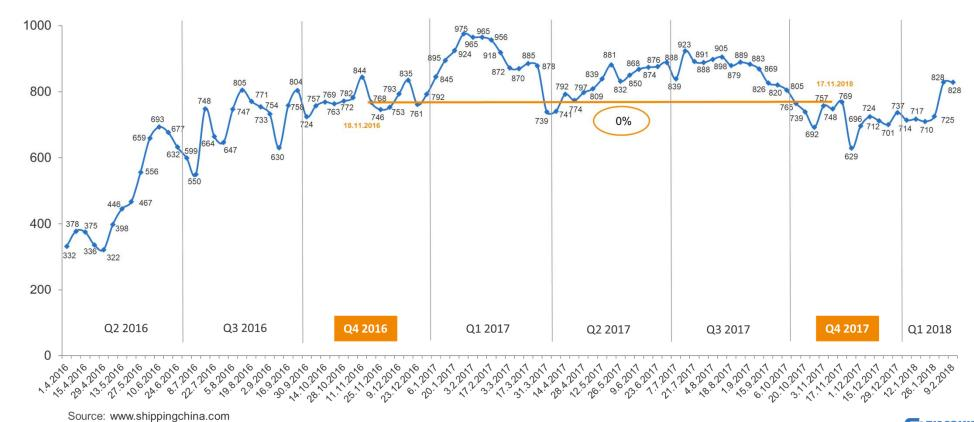


^{*} Add-back of EUR 2.3 million non-recurring charges in Q1 2017 is offset by a EUR 2.5 million non-recurring revenue item in Q4 2017



CHINA FORWARDERS FREIGHT INDEX

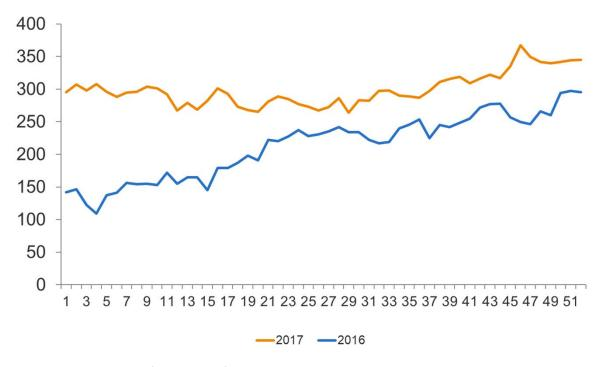
China - Europe

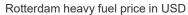


E EIMSKIP

BUNKER PRICE DEVELOPMENT

Average fuel price in 2017 approximately 40% up from 2016

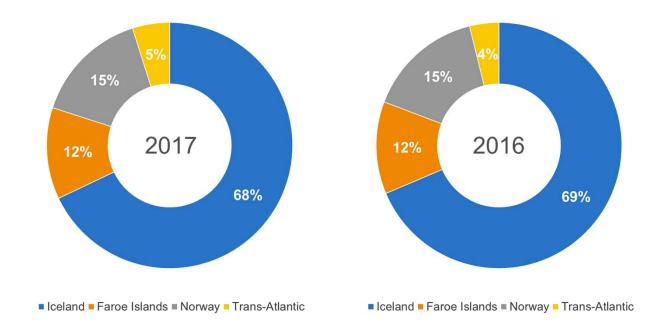






LINER SERVICES VOLUME

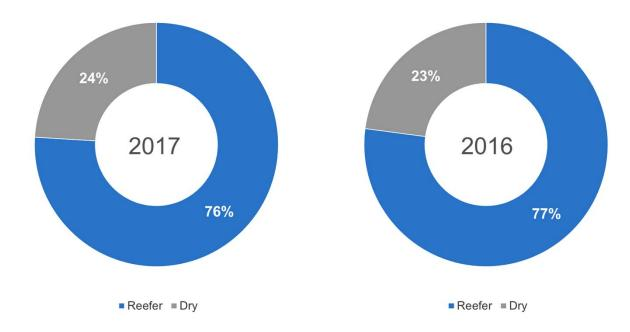
Iceland, Faroe Islands, Norway and Trans-Atlantic





FORWARDING SERVICES VOLUME

Reefer and dry cargo forwarding







INCOME STATEMENT 2017

A year of growth, strike, imbalance challenges and investment in increased capacity

Revenue EUR 664.0 m up 29.2%

EUR 606.8 m up 31.8% EBITDA EUR 57.2 m up 7.0%

Depreciation and amortization EUR 30.1 m Up EUR 2 m

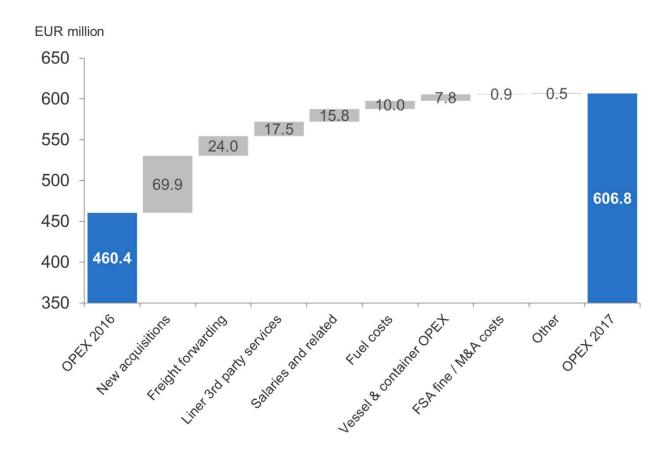
Net finance expense
EUR 7.2 m
compared to
EUR 0.3 m in 2016
Adverse F/X difference
of EUR 5.8 m

Net earnings
EUR 16.8 m
compared to
EUR 21.9 m in 2016
Adverse F/X difference
of EUR 5.8 m



OPERATING EXPENSES BRIDGE

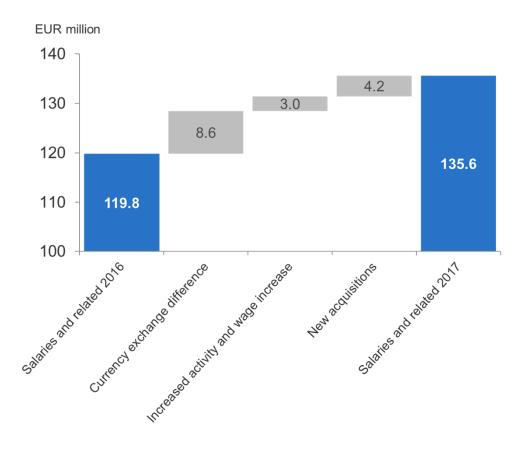
Increased expenses largely affected by new companies and increased capacity





SALARY BRIDGE 2017

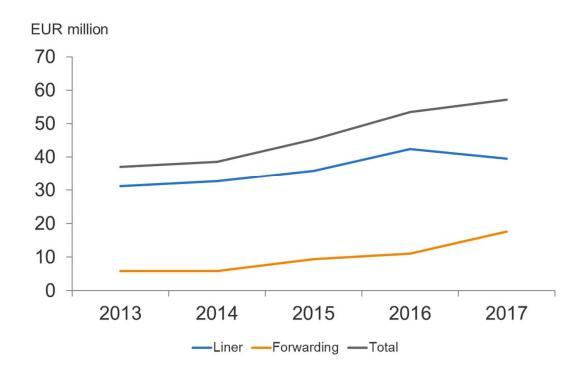
Salaries and related expenses increased by 13.2%, thereof EUR 8.6 million due to strengthening of the ISK





DEVELOPMENT OF THE SEGMENTS EBITDA 2013 TO 2017

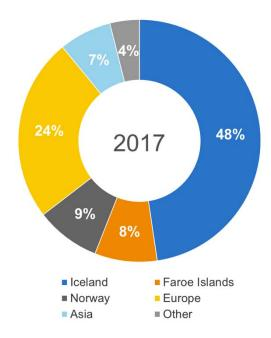
Substantial growth in forwarding increasing the proportion of asset-light EBITDA and generating higher return on equity

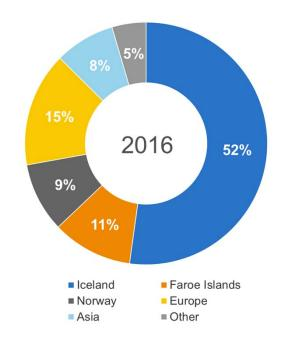




GEOGRAPHICAL SPLIT OF REVENUE

Europe has grown due to new forwarding acquisitions

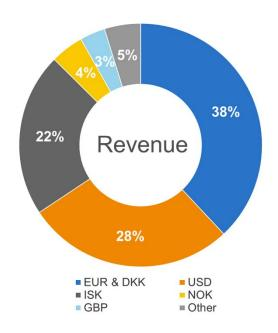


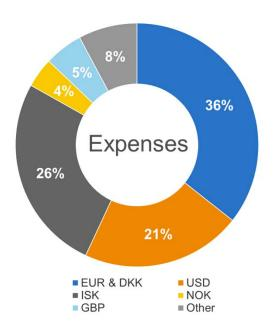




REVENUE AND EXPENSES BY CURRENCY 2017

Income statement relatively naturally hedged – long in USD and short in ISK

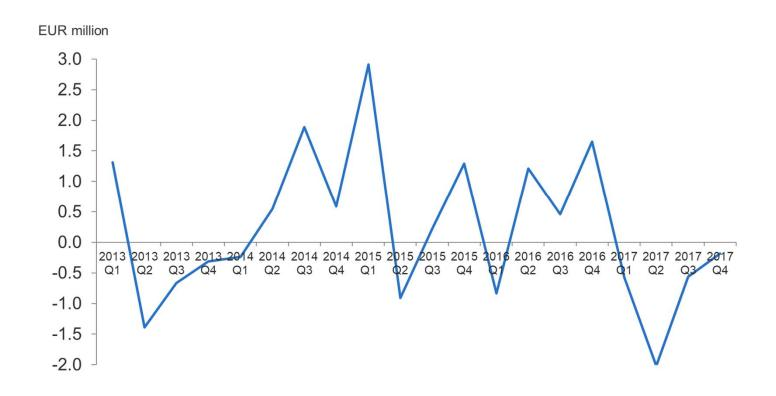






CURRENCY EXCHANGE GAINS AND LOSSES BY QUARTER 2013 TO 2017

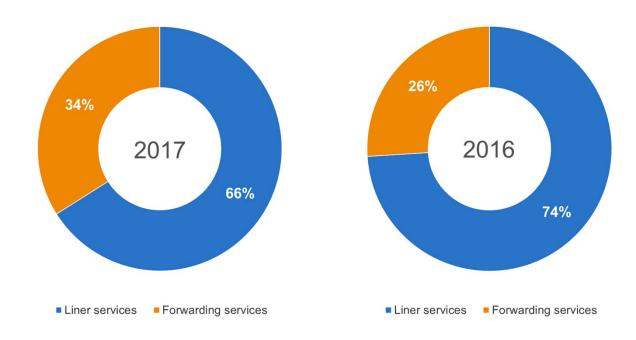
Accumulated fluctuations 2013 to 2016 positive of EUR 7.7 million and 2017 negative of EUR 3.3 million





REVENUE BY BUSINESS SEGMENT

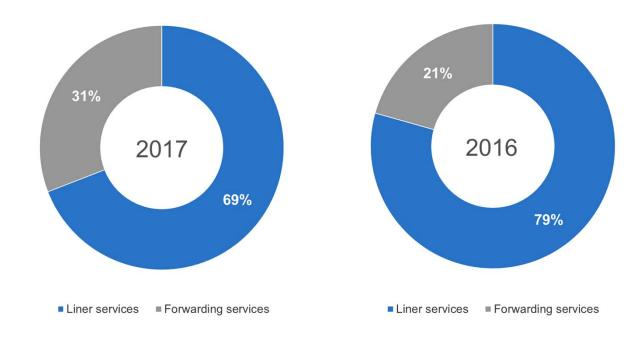
Liner services and forwarding services





EBITDA BY BUSINESS SEGMENT

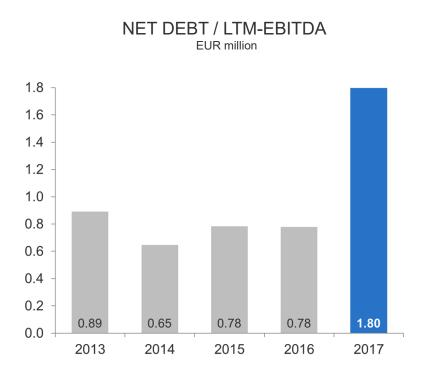
Liner services and forwarding services

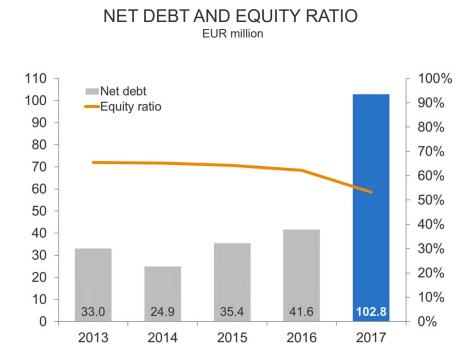




FINANCIAL RATIOS 2013 TO 2017

Increased leverage due to new acquisitions and other investments

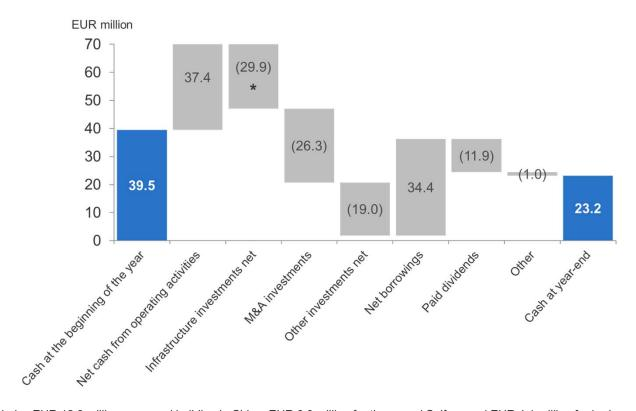






CASH FLOW BRIDGE 2017

Affected by M&A investments and vessel investments

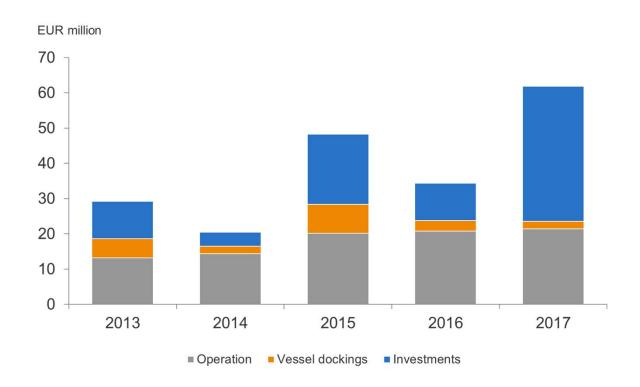


^{*} Includes EUR 12.3 million on vessel building in China, EUR 6.0 million for the vessel Selfoss and EUR 4.1 million for harbor cranes



CAPEX 2013 TO 2017

Investments 2017 include EUR 12.3 million for vessel under construction and EUR 8.3 million for three buildings in Iceland





DIVIDEND PROPOSAL 2018

Proposed total payment EUR 10.2 million

DIVIDEND POLICY

The policy of Eimskipafélag Íslands hf. is to pay annual dividend that equals an amount in the range of 10-65% of net profit after taxes.

Decisions on dividend payment, and the exact amount, are subject to the company's future investment plans, market outlook and satisfactory capital structure at any given time.

DIVIDEND PROPOSAL 2018

ISK 6.80 per share

The same payment per share as last year

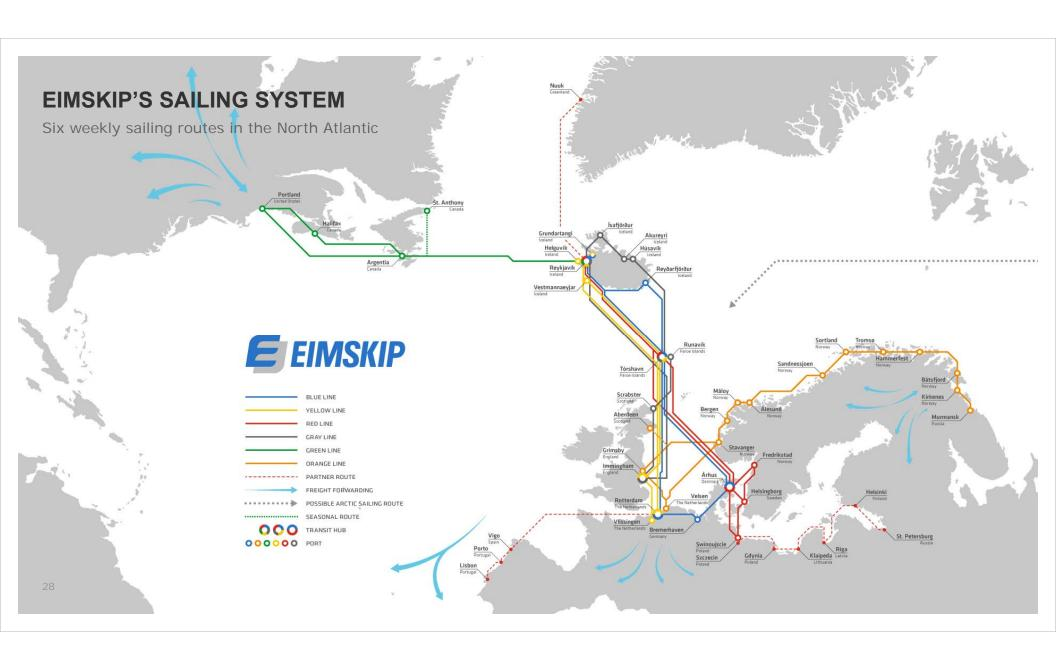
ISK 1,269.1 million total dividend payment

- Equal to about EUR 10.2 million
- Approximately 61.0% of net earnings for the year 2017









EVOLUTION OF THE SAILING SYSTEM

Weekly services in all routes

- Eimskip has over the last three years added three vessels to its container liner system, increasing capacity by 35%
 - At the same time the transported volume increased by 32%
- Adding a vessel to the system costs about EUR 5 million annually
 - It takes time to build up volume to be profitable
- Eimskip has reached its goal to offer weekly services on all of its North Atlantic routes
 - The added frequency in the sailing system will increase revenue and attract new customers
 - If the company needs to adjust capacity, it can scale the size of its vessels
 - The continuity in the system will provide better service and be more efficient
 - Focus on profitability

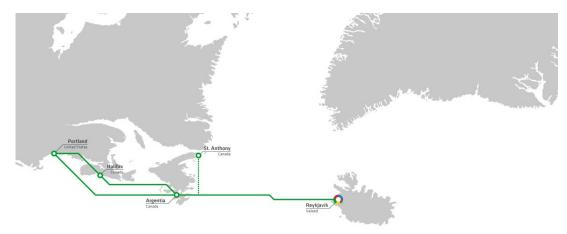




WEEKLY SERVICES TO NORTH AMERICA

Focus on sales in Trans-Atlantic services

- A third vessel was added to the Green Line in November 2017 to provide weekly service
- Weekly service has been well received by the market
 - Shorter transit time
 - Only liner service that provides weekly connection between US and Canada East Coast
 - Only carrier offering weekly services between Newfoundland and Europe
- Increased revenue will come from
 - More volume from existing customers due to added frequency
 - New customers demanding weekly services
 - CMA CGM contract for short-sea services between Halifax, Nova Scotia to Portland, Maine
- Enlarging and diversifying customer base
- Strategic niche route with high growth potential








ACQUISITIONS

Ongoing in 2018

- Eimskip continues to work on strategic accretive acquisitions to increase shareholder value
- The company is currently working on potential acquisitions in its core markets





EIMSKIP AND ROYAL ARCTIC LINE

The cooperation regarding the vessel sharing agreement estimated to begin in the middle of 2019

- Eimskip has ordered two 2,150 TEU vessels at a cost of USD 32 million each, for delivery from a reputable Chinese shipyard in the middle of 2019
- The vessels will become Eimskip's new flagship vessels, replacing Godafoss and Dettifoss and are a part of Eimskip's fleet renewal program
 - The new vessels are being built to fulfill Polar code, are more fuel efficient with lower emissions and will lower Eimskip's cost per TEU due to their size
- Eimskip has secured an attractive long-term financing with a German bank, with a Chinese export guarantee
- This matching of a long-term strategic core shipping infrastructure asset with long-term funding increases shareholder value
- Also provides Eimskip's customers and crew members with the best equipped vessels to provide mission critical reliable services in the North Atlantic

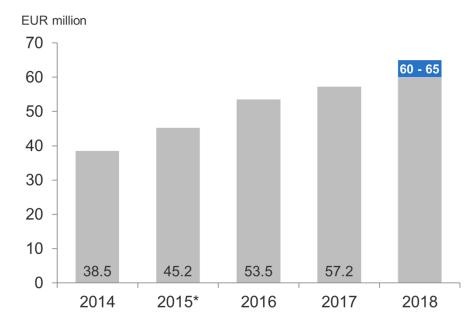




EBITDA FORECAST FOR 2018

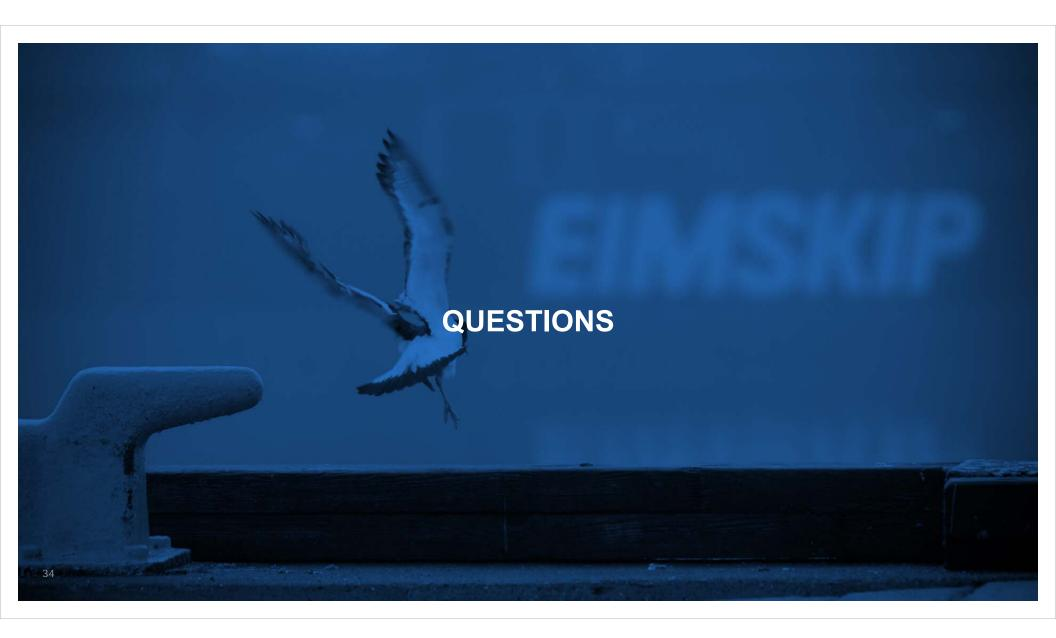
EBITDA in the range of EUR 60 to 65 million

- The outlook for liner services and forwarding for 2018 is positive
- Liner services
 - Weekly services in all routes
 - Growth expected in import and export volumes in Iceland
 - Focus on Trans-Atlantic sales
 - Operations in the Faroe Islands and Norway are expected to be stable
- Forwarding services
 - Organic growth expected to continue
 - New acquisitions will remain strong and generate further opportunities for new trade lanes and commodities
 - Ongoing evaluation of M&A targets in the forwarding sector
- External risk factors
 - General wage agreements in Iceland, global economic conditions, competition, fuel prices, currency exchange rate fluctuations and available resources of employees



* EUR 2.0 million gain on disposal of a vessel under construction included in 2015 EBITDA





DISCLAIMER

Information contained in this presentation is based on sources that Eimskipafélag Íslands hf. ("Eimskip" or the "Company") considers reliable at each time. Its accuracy or completeness can however not be guaranteed.

Copyright of information contained in this presentation is owned by Eimskip. This presentation, including information contained therein, may not be copied, reproduced or distributed in any manner, neither wholly nor partly.

This presentation is solely for information purposes and is not intended to form part of or be the basis of any decision making by its recipients. Nothing in this presentation should be construed as a promise or recommendation. Eimskip is not obliged to provide recipients of this presentation any further information on the Company or to make amendments or changes to this publication should inaccuracies or errors be discovered or opinions or information change.

Statements contained in this presentation that refer to the Company's estimated or anticipated future results or future activities are forward-looking statements which reflect the Company's current analysis of existing trends, information and plans. These forward-looking statements are subject to a number of risks and uncertainties that could cause actual results to differ materially depending on factors such as the availability of resources, the timing and effect of regulatory actions and other factors. Eimskip undertakes no obligation and does not intend to update these forward-looking statements to reflect events or circumstances occurring after this presentation. You are cautioned not to place undue reliance on these forward-looking statements, which speak only as of the date of this presentation. All forward-looking statements are qualified in their entirety by this cautionary statement.

By the receipt of this presentation the recipient acknowledges and accepts the aforesaid disclaimer and restrictions.



